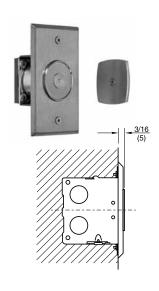
ASSA ABLOY

MODEL 989

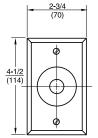
Application

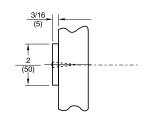
- Wall Mount
- Low Profile
- Concealed Wiring
- ANSI/C00011



Product Description & Features

- Total Projection: 7/16" (11mm)
- Mounting Requirements: 2" x 4" x 2-1/2" $(51 \times 102 \times 64 \text{mm})$ outlet box
- Wall must be properly reinforced and oulet box adequately fastened





Technical Information

- Voltage and Current: 120VAC, 60Hz., .020 amp 24VAC/DC, 60Hz., .020 amp 12VDC, .040 amp
- For 50-55 lbs. of holding force, specify voltage 120VAC, 60Hz .017 amp 24VAC, 60Hz .080 amp 24VDC, .068amp 12VDC, .180amp

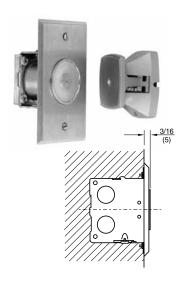
<u> ÓÓÓÓ</u>

240VAC, 50/60Hz. .009 amp • Shipping Weight: 2 lbs. (0.9 kg)

MODFI 990

Application

- Wall Mount
- Low Profile
- Concealed Wiring
- ANSI/C00011



Product Description & Features

- Total Projection: 1-13/16" (46mm)
- Mounting Requirements: 2" x 4" x 2-1/2" (51 x 102 x 64mm) outlet box
- Wall must be properly reinforced and outlet box adequately fastened

Technical Information

- Voltage and Current:
- 120VAC, 60Hz., .020 amp 24VAC/DC, 60Hz., .020 amp 12VDC, .040 amp
- For 50-55 lbs. of holding force, specify voltage
 - 120VAC, 60Hz .017 amp 24VAC, 60Hz .080 amp
- 24VDC, .068amp 12VDC, .180amp 240VAC, 50/60Hz. .009 amp
- Shipping Weight: 2 lbs. (0.9 kg)

