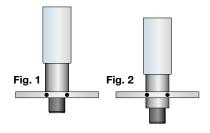
100 / 200 Conventional Mortise Bolt Lock



110/210 Series

The failsafe 110 and failsecure

210 are the most basic bolt locks available. The bolt assembly is adjustable forward up to 1" past the face plate to accommodate wide door gaps or special applications (See figures 1 & 2). **Not for use in wood frames.**

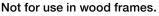


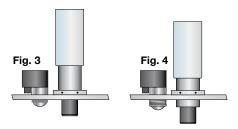


160/260 Series

The failsafe 160 and failsecure 260 bolt locks are equipped with an

auto relock switch that keeps the bolt retracted when the door is open and causes the door to lock when closed. The auto relock switch and the bolt assembly are both adjustable for wide door gaps. (See Fig. 3 & 4).





MODELS

 Failsafe 2-3/4" H x 1-1/4" W faceplate less auto relock switch
Failsecure 2-3/4" H x 1-1/4" W faceplate less auto relock swich 160IV Failsafe

4-7/8" H x 1-1/4" W faceplate with auto relock switch **260HV** Failsecure

4-7/8" H x 1-1/4" W faceplate with auto relock switch

OPTION

Door Contact Switch (mounted separate from lock)

SPECIFICATIONS

MC-4

Electrical Specifications	
Dual 900/450 mA @ 12/24 VDC	
ecifications	
628 Anodized Aluminum	
110IV, 210HV: 2-3/4" H x 1-1/4" W x 0.25" D	
160IV, 260HV: 4-7/8" H x 1-1/4" W x 0.25" D	
Mortise strike standard. Not for wood frames.	
1/2" dia. x 1/2" throw	
5"	
1.7 lbs	

- Pharmacy Cabinets
- •Gun Cabinets
- •Utility Cabinets
- •Display Cabinets
- •OEM Applications
- •Swing and Sliding Doors





0