

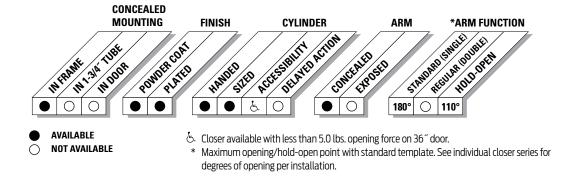
The concealed 2010 Series is a heavy duty closer designed to provide complete concealment. The single lever arm and roller assembly provide smooth, quiet door control and the choice of finishes and track functions meet virtually all architectural requirements.

Certifications	Grade 1 - ANSI A156.4, UL 10 C, ADA, 100 Hour Salt Spray, Meets BAA - Buy American Act
Body Construction	 Cast Iron Body Full Complement Bearing 1-1/2" Diameter Piston 11/16" Diameter Double Heat Treated Pinion Journal
Fluid	All Weather Fluid
Handing	Handed
Size	Sized 1-6
Warranty	15 years

Fasteners	Wood and Machine Screw Pack	
Mounting	Concealed (in frame); aluminum frame requires minimum $4^{\prime\prime}$ x $4^{\prime\prime}$ (102 mm) tube	
Arms	Standard arm and track	
Finishes/Colors/ Powder Coat	 Aluminum (689) Statuary Bronze (690) Light Bronze (691) Black (693) Dark Bronze (695) Brass (696) Custom colors optional 	
	Optional SRI primer - powder coat onlyOptional plated finishes	

Special Templates

Customized installation templates or products may be available to solve unusual applications. Contact LCN Product Support for assistance.

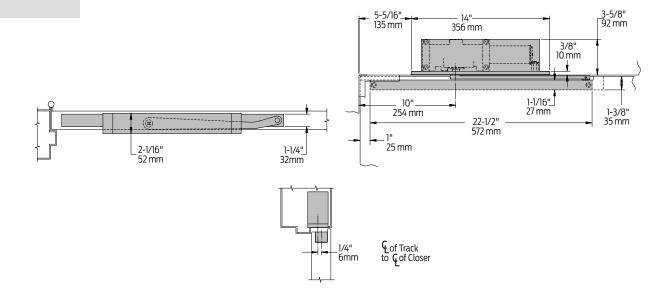


D3

2010 Series

Mounting details

Concealed Mounting



Butt Hinges	Should not exceed 5" (127 mm) in width	
 Auxiliary Stop Recommended where a door cannot swing 180° Optional track bumper assembly assists backcheck in cushioning the opening swing of the door replace an auxiliary stop). 		
Top Rail 1-3/8" (35 mm) mortise required With Fire Shield, 1-13/32" (36 mm) mortise required 5/16" (8 mm) cutout required at top of the door, stop face only		
Door Thickness	1-3/4" (44 mm) minimum	
Hollow Metal Frame	Consult factory for installation instructions	
Maximum opening	 Butt hinge template allows 180°, trim permitting Limited to 110° when optional bumper is installed Adjustable hold-open points from 85° to 110°, with hold-open track 	
	 Offset pivot template allows 110°, trim permitting Limited to 95° when optional bumper is installed Adjustable hold-open points from 75° to 95°, with hold-open track 	
	 Center pivot template allows 120°, trim permitting Limited to 95° when optional bumper is installed Adjustable hold-open points from 75° to 95°, with hold-open track 	

Notes:

- For interior or exterior doors
- · Single acting cylinder in head frame
- · Concealed arm and track in door top rail



Cylinder



2011(3)(4)(5)(6)-3071 Cast Iron Cylinder Assembly

- Handed
- With mounting plate
- Standard

Arm



2010-3077T Standard Arm

- Handed
- Track roller not included with arm

Installation Accessories







2010-420 Fire Shield

 22 gauge steel liner mounts in the track mortise of the door's top rail for 20 minute labeled wood doors

2010-169 Track Bumper

- Mounts in track to assist backcheck
- Limits maximum opening
- Consists of bumper, bumper post, and mounting screw

NOTE: Track bumper does not replace auxiliary stop.

Tracks



2010-3038 Standard Track

- Non-handed
- Non hold-open
- Will accept hold-open clip and/or bumper assembly.
- Standard



2010-3038B

Standard Track with Bumper

- Non-handed
- Non hold-open
- Will accept hold-open clip
- Optional



2010-3054

Hold-Open Clip

- Mounts in track to provide holdopen function
- Hold-open point controlled by clip location
- Requires 2010-3034H





2010-3034

Track Roller

- Quiet, low friction roller assembly
- Shoulder dimension "X" = 1/16" (2mm)



2010-3038H Hold-Open Track

- Non-handed
- Will accept bumper assembly
- Optional



2010-3038HB

Hold-Open Track with Bumper

- Non-handed
- Optional





2010-3034H

Hold-Open Track Roller

- Quiet, low friction roller assembly
- Shoulder dimension "X" = 1/16" (2mm)



Ordering Information

How-to-order 2010 Series closers

Table of sizes

- Select closer based on width of door.
- 2010 Series cylinders available in size 1, 3, 4, 5, or 6.
- Closing power of all 2010 Series closers may be increased 15%.
- Specify next higher size closer where strong drafts exist.

Closer will be shipped with:

- Standard cylinder with finish plate
- Standard arm
- Standard track
- Wood and machine screw pack unless options listed below are selected.

Select cylinder size	Select hand
□ 201Î	□ RH
□ 2013	□LH
□ 2014	
□ 2015	Specify finish

Specify finish ☐ Standard Powder Coat _

Aluminum, Dark Bronze, Statuary, Light Bronze, Black, Brass.

Closer options

Tracks

☐ Standard with Bumper (BUMPER)

□ 2016

- ☐ Hold-open (H)
- ☐ Hold-open with Bumper (HBUMPER)

Finishes

- □ Custom Powder Coat (RAL)____
- ☐ Plated Finish, US
- ☐ SRI primer (use with powder coat finishes only)

Screw pack

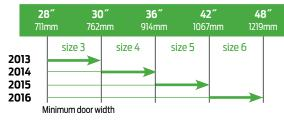
☐ TORX Machine Screw (TORX)

Installation accessories

☐ Fire Shield, 2010-420

Special template □ST-____

Exterior (and Vestibule) door width



Interior door width



Indicates recommended range of door width for closer size.

Reduced opening force 2010 Series closers

CAUTION! Any manual door closer, including those certified by BHMA to conform to ANSI Standard A156.4, that is selected, installed and adjusted based on ADA or other reduced opening force requirements may not provide sufficient power to reliably close and latch a door.

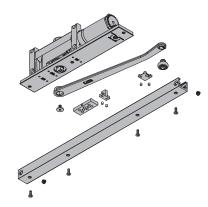
Refer to POWER OPERATORS section for information on systems that meet reduced opening force requirements without affecting closing power.

* Maximu	ım openi	ing j	force.
----------	----------	-------	--------

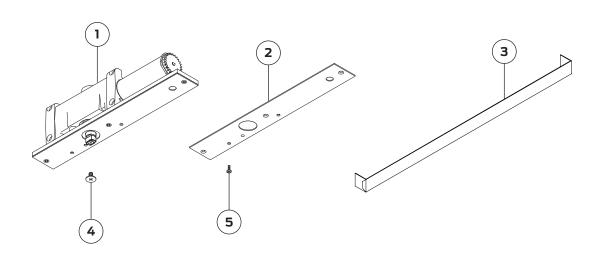
	DOOR WIDTH	36″	42″	48″
Ė	8.5* lbs.	2014	2014	2015
	5.0* lbs.	2011	2011	2013



2010 Series



Cylinder & Cover Parts

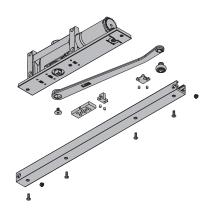


No.	Description	Part number
1	Standard Cylinder Assembly (F)(S)(H)	2011(3-6)-3071
2	Finish Plate (F)(H)	2010-11
3	Fire Shield	2010-420
4	Arm Screw (F)	2010-159

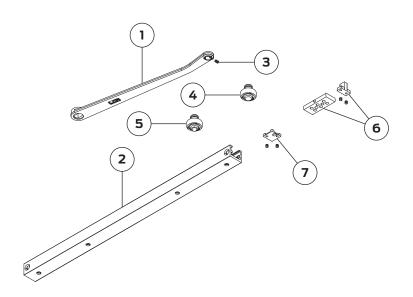
No.	Description	Part number
5	Cover Screw (F)	2010-31
6	Screw Pack (incl -3034)[Not Shown](F)	2010-WMS
7	Screw Pack (incl -3034)[Not Shown](F)	2010-TORX

Please specify finish (F), size (S), hand (H), & voltage (V) where indicated. See the latest edition of the LCN catalog for part descriptions and specifications on many of the items shown above. List prices for items shown above can be located in the current LCN price book.

2010 Series



Arm Assemblies & Parts



No.	Description	Part number
1	Standard Arm (F)(H)	2010-3077T
2	Standard Track (F)	2010-3038
2	Track w/ Bumper (F)	2010-3038B
2	Track w/ Hold Open (F)	2010-3038H
2	Track w/ Hold Open & Bumper (F)	2010-3038HB
3	Roller Lock Screw	2010-425

No.	Description	Part number
4	Track Roller	2010-3034
5	Track Roller (Hold Open)	2010-3034H
6	Track Bumper	2010-169
7	Hold-Open Clip	2010-3054
8	P-1152 Roller (Not Shown)	2010-SPL-3034
9	P-1224 Track (Not Shown)(F)	2010-SPL-3038

Please specify finish (F), size (S), hand (H), & voltage (V) where indicated. See the latest edition of the LCN catalog for part descriptions and specifications on many of the items shown above. List prices for items shown above can be located in the current LCN price book.