EXIT ALARMS

Life Safety and Security Door Hardware

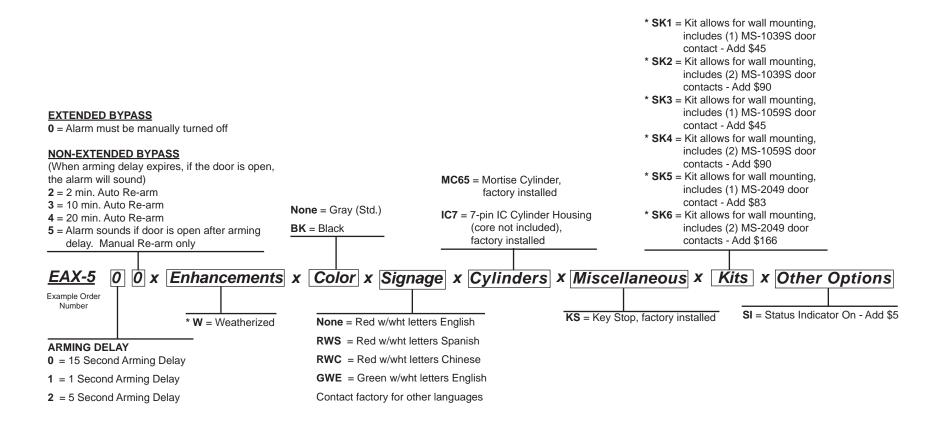








EAX°-500 HOW TO ORDER



^{*} SK1 thru SK6 Kit Options not available in Weatherized

EAX° EXIT ALARMS EAX-500

Battery Powered Door or Wall Mount Exit Alarm

The Detex EAX-500 Series is designed for applications requiring a battery-powered alarm on secured doors. The alarm, with approximately 100dB, will sound when an unauthorized exit occurs. The redesigned shape and smaller size of the EAX-500 makes it the ideal choice for quick and easy installations on emergency exit and restricted doors.

Shown with mortise cylinder (cylinder sold separately)







Benefits

- Low cost, self-contained door alarm with piezo horn that sounds to warn unauthorized use of a door or gate
- · Secure, tamper resistant housing
- Quick, easy installation saves time and money

Features

- Patented plastic template allows for foolproof alignment of internal magnetic door contact and accurate installation
- Tapered cover allows for installation on narrow stile doors
- Intelligent circuit senses the external magnet location automatically and sets the correct door handing
- Patented cam assembly automatically adjusts for different sizes of cylinders without use of spacers
- Alarm can only be silenced by proper control key
- Extended bypass (now a standard feature) allows alarm to remain bypassed when door is open and automatically rearm upon door closing
- 100 dB piezo alarm

- Modern graphics on cover to demonstrate key rotation and operation
- 9VDC battery operated with Low Battery Alert
- LED visual and audible arming indicators
- Field selectable 2-minute auto rearm, if desired
- Field selectable status indicators, if desired

Mechanical Options

 EAX-500 may be ordered in several kit configurations:

SK1 Kit allows for wall mounting and includes (1) white MS-1039S door contact

SK2 Kit allows for wall mounting and includes (2) white MS-1039S door contacts

SK3 Kit allows for wall mounting and includes (1) brown MS-1059S door contact

SK4 Kit allows for wall mounting and includes (2) brown MS-1059S door contacts

SK5 Kit allows for wall mounting and includes (1) grey MS-2049S door contact

SK6 Kit allows for wall mounting and includes (2) grey MS-2049S door contacts

 KS - Key Stop (Key removed only when armed)

- EAX-500SK includes exit alarm prepped for wall mounting, and surface magnetic door contacts
 specify cover lock # - additional surface contacts can be ordered separately (mortise cylinder sold separately)
- OKC Outside Key Control (Rim Cylinder required)



Electrical Options

Other EAX Exit Alarms Include:

- EAX-500W- Weatherized Battery Powered
- EAX-2500 AC Powered
- EAX-3500 includes timed bypass alarm, rechargeable battery (mortise cylinder sold separately)
- EAX-3500FK includes timed bypass alarm, rechargeable battery, flush magnetic switch and plug-in 24VDC transformer
- EAX-3500SK includes timed bypass alarm, rechargeable battery, surface magnetic switch and plug-in 24VDC transformer

Accessories

- IC7 Interchangeable mortise cylinder
- MC65 Mortise cylinder

Technical Information

- Machine and Self-Drilling Screws (Std.)
- Optional Sex Nuts or Security Torx Screws available
- Optional Cylinder Nut Wrench P/N: 103779

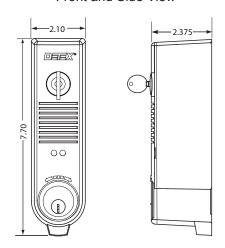
Finishes

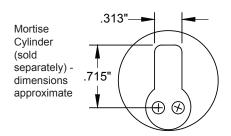
• GY - Grev

• BK - Black

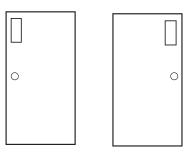
Dimensions

Front and Side View

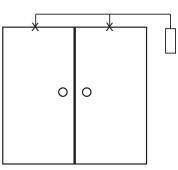




Riser Diagram



Left-side mounting Right-side mounting



Door switch actuated

Double door application as shown above available with EAX-500, EAX-2500 and EAX-3500.

Note: Double door application as shown above **not** available with EAX-500W weatherized alarm.

Listings and Approvals



UL Classified Miscellaneous Fire Door Accessory



ANSI/BHMA A156.29

Detex Limited Warranty

3 Year Limited Manufacturer's Warranty



Detex Corporation
302 Detex Drive
New Braunfels, Texas 78130-3045 USA
PH. (830) 629-2900
(800) 729-3839
FAX (800) 653-3839
http://www.detex.com
USA Sales:

marketing@detex.com
International Sales:
export@detex.com

EAX° EXIT ALARMS EAX-500W

Battery Powered Door Mounted Weatherized Exit Alarm

The Detex EAX-500W Weatherized Exit Alarm is designed for applications that require a battery-powered alarm on secured doors, particularly emergency exits that open to the outdoors or wet environment. The alarm, with approximately 100dB, will sound when an unauthorized exit occurs. The redesigned shape and smaller size of the EAX-500W makes it the choice for quick and easy installations on emergency exit and restricted doors and gates.

Shown with mortise cylinder (cylinder sold separately)







Benefits

- Low cost, self-contained door alarm with piezo horn that sounds to warn unauthorized use of a door or gate
- Weatherized for outdoor environments
- · Secure, tamper resistant housing
- Quick, easy installation saves time and money

Features

- Patented plastic template allows for foolproof alignment of internal magnetic door contact and accurate installation
- Tapered cover allows for installation on narrow stile doors
- Intelligent circuit senses the external magnet location automatically and sets the correct door handing
- Patented cam assembly automatically adjusts for different sizes of cylinders without use of spacers

- Alarm can only be silenced by proper control key
- Extended bypass (now a standard feature) allows alarm to remain bypassed when door is open and automatically rearm upon door closing
- Modern graphics on cover to demonstrate key rotation and operation
- 100 dB piezo alarm

- 9VDC battery operated with Low Battery Alert
- LED visual and audible arming indicators
- Field selectable 2-minute auto rearm, if desired
- Field selectable status indicators, if desired
- Weatherized electronics certified to Driving Rain and Salt Fog Test (see Listings and Approvals)

Mechanical Options/Accessories

- KS Key Stop (Key removed only when armed)
- OKC Outside Key Control (Rim Cylinder required)
- MC65 Detex Mortise Cylinder pre-installed at factory
- IC7 7 pin interchangeable core housing, pre-installed at factory (Compatible with most standard 7 pin IC format cores)



Electrical Options

Other EAX Exit Alarms (non Weatherized) Include:

- EAX-500 Battery Powered
- EAX-2500 AC Powered
- EAX-3500 Timed Bypass and Rechargeable Battery

Other Weatherized EAX Exit Alarms Include:

 EAX-500W - Battery Powered, Timed Bypass

Technical Information

- Door Types Wood, Hollow Metal, Fiberglass or Aluminum
- Machine and sheet metal screws (Std.)
- Inswinging door applications use accessory PN 102644 (Inswing Door Kit)
- Optional Cylinder Nut Wrench P/N: 103779

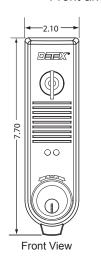
Finishes

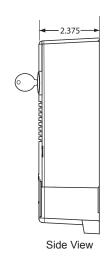
• GY - Grev

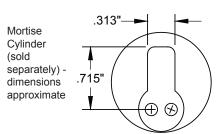
• BK - Black

Dimensions

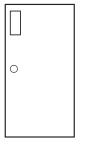
Front and Side View

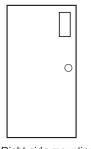






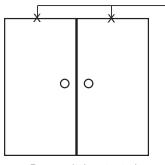
Riser Diagram





Left-side mounting

Right-side mounting



Door switch actuated

Listings and Approvals



UL Listed Miscellaneous Fire Door Accessory

MIL-STD 810F (G), Method 509.4 (Salt Fog Test)
MIL-STD 810F (G), Method 506.4

MIL-STD 810F (G), Method 506.4 (Driving Rain), Procedure 1



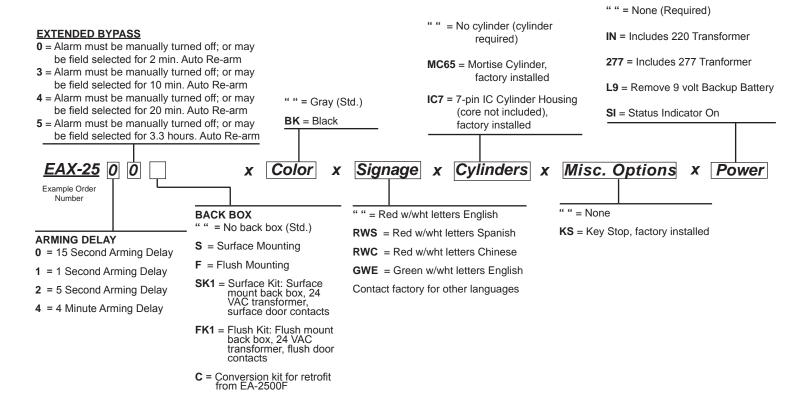
ANSI/BHMA A156.29

Detex Limited Warranty

3 Year Limited Manufacturer's Warranty



EAX-2500 HOW TO ORDER



EAX° EXIT ALARMS EAX-2500

AC/DC External Powered Wall Mount Exit Alarm

The Detex EAX-2500 Series Exit Alarm is designed for applications requiring a hardwired AC/DC alarm on secure doors. The alarm, with approximately 100dB, will sound when an unauthorized exit occurs. The smaller size of the EAX-2500, which is designed to fit in a standard 4"x4" outlet box, makes it the choice for quick and easy installations on emergency exit and restricted doors.



Specify EAX-2500SxMC65



Specify EAX-2500SxBKxMC65

Benefits

- Field selectable features allow customer to choose status indicators and auto rearm options
- 100dB piezo horn provides security for restricted doors
- Easy to install using ordinary tools to save time and money
- New graphics on cover are easy to understand and make key operation simple
- Available in either gray or black to blend with any décor

Features

- Surface and flush mount available using 4"x4" double switch/outlet box
- Patented cam assembly automatically adjusts for different size cylinders without spacers
- Inside Key Control uses mortise cylinder with standard Yale cam
- AC/DC hardwired power with optional 9VDC backup battery
- · Low battery alert is field selectable
- Silent arming feature is field selectable
- Tamper resistant housing and cover protects electronics
- Extended bypass allows alarm to remain silenced when door is open and automatically rearm upon closing of door
- Relay output for signaling external accessories

Mechanical Options

- KS Key Stop (Key removed only when armed)
- EAX-2500 Flush or Surface
- EAX-2500FK1 Complete kit contains alarm, warning sign, flush back box, flush magnetic switch and 24VAC transformer (add suffix "xMC65 or xIC7" to include factory installed cylinder)
- EAX-2500SK1 Complete kit contains alarm, warning sign, surface back box, surface magnetic switch and 24VAC transformer (add suffix "xMC65 or xIC7" to include factory installed cylinder)



Other EAX Exit Alarms Include

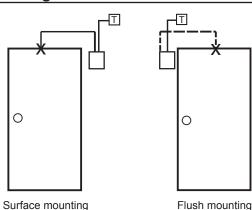
- · EAX-500 Battery Powered
- EAX-500W Weatherized **Battery Powered**
- EAX-3500 Timed Bypass and Rechargeable Battery
- EAX-300 Door Prop
- EAX-300W Weatherized Door Prop

Accessories

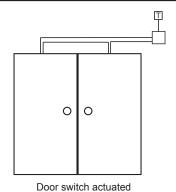
- IC7 Interchangeable mortise cylinder (can be factory installed)
- MC65 Mortise cylinder (can be factory installed)
- 102640 (EAX-2500C) Conversion
- MS-2049, MS-1039, MS-1059 -Magnetic Switch

· Optional Cylinder Nut Wrench P/N: 103779

Riser Diagram



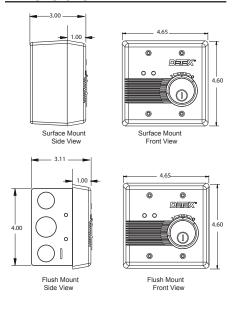




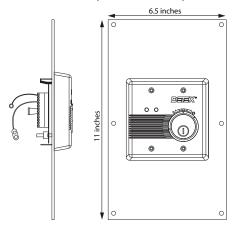
Double door application as shown above available with EAX-500, EAX-300, EAX-2500 and EAX-3500.

Note: Double door application as shown not available with EAX-300W or EAX-500W weatherized alarms.

Dimensions



EAX-2500C Conversion Kit Dimensions (P/N 102640)



Detex Limited Warranty

3 Year Limited Manufacturer's Warranty



Detex Corporation 302 Detex Drive

New Braunfels, Texas 78130-3045 USA

PH. (830) 629-2900

(800) 729-3839

FAX (800) 653-3839 http://www.detex.com

USA Sales:

marketing@detex.com International Sales:

export@detex.com

EAX SERIES

EAX-2545

AC/DC External Powered Wall Mount Exit Alarm With 4 Minute Arming Delay/Non Extended Bypass

The Detex EAX-2545 Series Exit Alarm is designed for applications requiring a hardwired AC/DC alarm on secure doors. The alarm, with approximately 100dB, will sound when an unauthorized exit occurs. The smaller size of the EAX-2545, which is designed to fit in a standard 4"x4" outlet box, makes it the choice for quick and easy installations on emergency exit and restricted doors.



Specify EAX-2545SxMC65



Specify EAX-2545SxBKxMC65

Benefits

- Field selectable features allow customer to choose status indicators, silent arming and auto rearm options
- 100dB piezo horn provides security for restricted doors
- Easy to install using ordinary tools to save time and money
- New graphics on cover are easy to understand and make key operation simple
- Available in either gray or black to blend with any décor
- Tamper resistant housing and cover protects electronics

Features

- Surface and flush mount available using 4"x4" double switch/outlet box
- 4 minute Arming Delay Door(s) can be opened and closed repeatedly during the 4 minute Arming Delay. At the end of Arming Delay, if door(s) are open, alarm sounds. If door(s) are closed, alarm automatically arms.
- AC/DC hardwired power with optional 9VDC backup battery
- · Low battery alert is field selectable
- Silent arming feature is field selectable
- Alarm must be manually turned off
- Relay output for signaling external accessories
- Patented cam assembly automatically adjusts for different size cylinders without spacers
- Inside Key Control uses mortise cylinder with standard Yale cam

Mechanical Options

- KS Key Stop (Key removed only when armed)
- EAX-2545 Flush or Surface
- EAX-2545FK1 Complete kit contains alarm, warning sign, flush back box, flush magnetic switch and 24VAC transformer (add suffix "xMC65 or xIC7" to include factory installed cylinder)
- EAX-2545SK1 Complete kit contains alarm, warning sign, surface back box, surface magnetic switch and 24VAC transformer (add suffix "xMC65 or xIC7" to include factory installed cylinder)



Other EAX Exit Alarms Include

- EAX-500 Battery Powered
- EAX-500W Weatherized Battery Powered
- EAX-3500 Timed Bypass and Rechargeable Battery
- EAX-300 Door Prop
- EAX-300W Weatherized Door Prop

Accessories

- IC7 Interchangeable mortise cylinder (can be factory installed)
- MC65 Mortise cylinder (can be factory installed)
- MS-2049, MS-1039, MS-1059 -Magnetic Switch

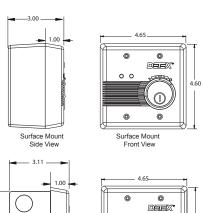
Optional Cylinder Nut Wrench P/N: 103779

Dimensions

4.00

Flush Mount Side View

Front and Side View



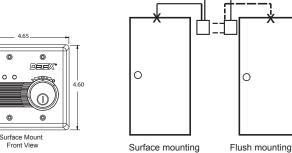
(I)

0

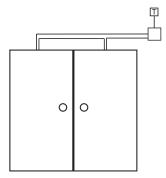
Flush Mount

Front View

0



Riser Diagram



Door switch actuated

Double door application as shown above available with EAX-500, EAX-300, EAX-2545 and EAX-3500. **Note:** Double door application as shown above **not** available with EAX-300W or EAX-500W weatherized alarms.

Detex Limited Warranty

3 Year Limited Manufacturer's Warranty



EAX° EXIT ALARMS

EAX-3500

Timed Bypass Exit Alarm and Rechargeable Battery

The Detex EAX-3500 is designed for applications requiring a hard-wired, timed-bypass alarm with rechargeable backup battery. The 100dB alarm will sound when someone attempts an unauthorized exit. The EAX-3500 can be temporarily bypassed for deliveries and trash removal, but reminds manager to close and secure the door.

Shown with cylinder (mortise cylinder sold separately)



Benefits

- Allows manager to temporarily bypass the alarm, but does not allow the alarm to be turned off
- Reminds manager to close and secure the door, minimizing door prop time
- Minimizing door prop time saves energy costs
- Minimizing door prop time reduces exposure to theft and threat of robbery
- Simple, on-the-cover instructions make operation easy
- LEDs illustrate armed status and bypass time, allowing quick easy reference
- Alarm demands attention even in noisy environments
- Tamper-resistant housing and circuits prevent dishonest employees from defeating alarm
- Mortise cylinder sold separately, allowing alarm to be keyed to existing master-key system, helping to maintain key control

Features

- Hard-wired low voltage power with rechargeable battery insures uninterrupted secure power feed
- Maximum allowable bypass time can be factory set or fieldadjusted to 5, 10, 20 or 40 minutes
- Bypass time is easily set using two simple slide jumpers, located inside secured enclosure
- 100dB alarm, powered by 12 to 24 VAC and rechargeable backup battery (included)
- Low battery alert
- Rechargeable backup battery provides 72-hours of operation
- Timed bypass allows alarm to remain bypassed for allotted minutes, automatically rearming upon door closing
- Accepts 5, 6 or 7-pin standard and interchangeable core mortise cylinders with a standard Yale cam
- Patented cam assembly automatically adjusts for different size/length cylinders without the use of additional spacers or cylinder collars
- Resetting the alarm can only be accomplished with a control key

Mechanical Options

- EAX-3500 includes surface mount timed-bypass alarm, rechargeable battery (mortise cylinder sold separately)
- EAX-3500SK includes surface mount timed-bypass alarm, rechargeable battery, surface magnetic switch and plug-in 24VAC transformer (mortise cylinder sold separately)
- EAX-3500FK includes flush mount timed-bypass alarm, rechargeable battery, flush magnetic switch and plug-in 24VAC transformer (mortise cylinder sold separately)



Accessories

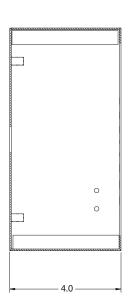
- IC7 Interchangeable core mortise cylinder
- MC65 Mortise cylinder
- Optional Cylinder Nut Wrench P/N: 103779

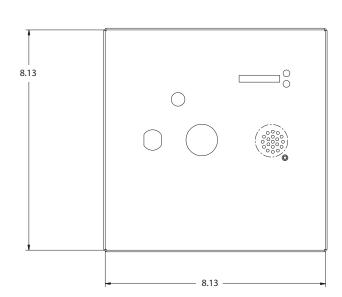
Technical Information

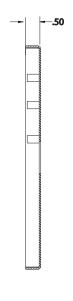
- Machine and Self Drilling Screws (Std.)
- Amp Draw .083 Amps @ 24 VDC (Alarmed)
 - .110 Amps @ 24 VDC (Door Prop)

Dimensions

Back - Side View Front View Cover - Side View



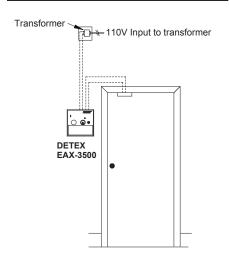




Riser Diagram

Listings and Approvals

Detex Limited Warranty





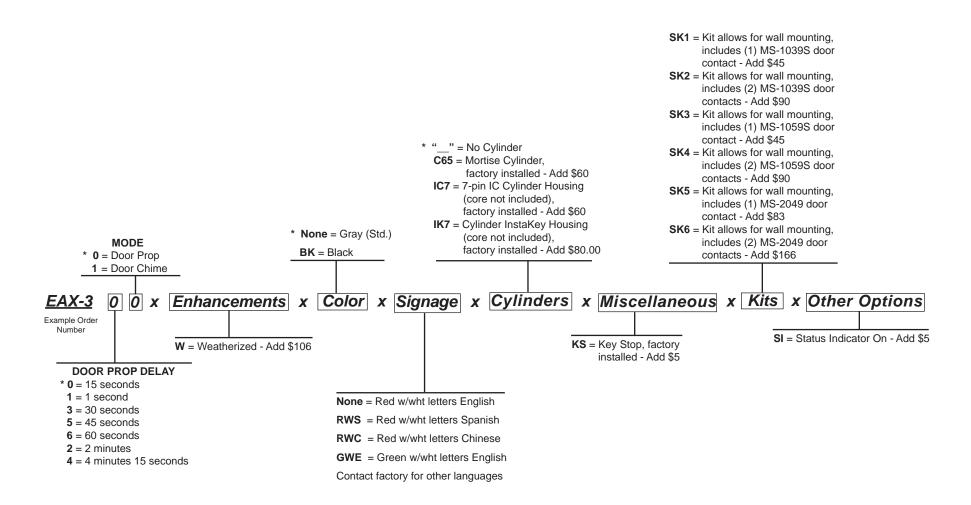


ANSI/BHMA A156.29

3 Year Limited Manufacturer's Warranty



EAX*-300 HOW TO ORDER



EAX° EXIT ALARMS EAX-300

Battery Powered Door Propped Alarm

The Detex EAX-300 Series is designed for applications where doors may be used for egress or ingress, but may not be held or propped open. Door open times from 1 second to 4 minutes (15 second default) are field selectable. The smaller size makes installation quick and easy.

Shown with mortise cylinder (cylinder sold separately)







Benefits

- Low cost, solution to propped open doors
- Helps keep energy costs down by ensuring doors are closed
- Quick, easy installation saves time and money
- Alarm silences when door is closed, no waiting for key-holder to arrive

Features

- Secure, tamper resistant housing
- Patented plastic template assures accurate installation by providing foolproof alignment with internal magnetic door contact
- Tapered cover allows for installation on narrow stile doors
- Intelligent circuit senses the external magnet location automatically and sets the correct door handing
- 100 dB piezo alarm
- 9VDC battery operated with Low Battery Alert
- · LED visual arming indicators

Mechanical Options

 EAX-300 may be ordered in several kit configurations:

SK1 Kit allows for wall mounting and includes (1) white MS-1039S door contact

SK2 Kit allows for wall mounting and includes (2) white MS-1039S door contacts

SK3 Kit allows for wall mounting and includes (1) brown MS-1059S door contact

SK4 Kit allows for wall mounting and includes (2) brown MS-1059S door contacts

SK5 Kit allows for wall mounting and includes (1) grey MS-2049S door contact

SK6 Kit allows for wall mounting and includes (2) grey MS-2049S door contacts

- KS Key Stop, factory installed
- · SI Status Indicator On



Electrical Options

 Weatherized for use on gates or doors that are subjected to inclement weather

Accessories

- MC65 Mortise Cylinder
- IC7 7 pin IC Cylinder Housing
- IK7 Cylinder InstaKey Housing

Technical Information

- · Machine and self-drilling screws
- Optional Cylinder Nut Wrench P/N: 103779

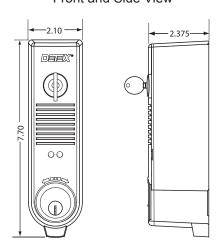
Finishes

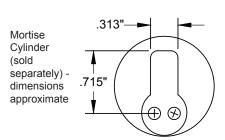
• GY - Grey

• BK - Black

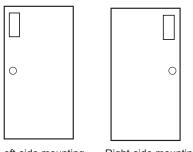
Dimensions

Front and Side View

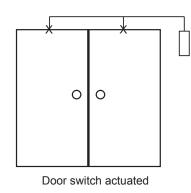




Riser Diagram







Listings and Approvals



UL Listed Miscellaneous Fire Door Accessory



ANSI/BHMA A156.29

Detex Limited Warranty

3 Year Limited Manufacturer's Warranty



EAX° EXIT ALARMS EAX-300W

Battery Powered Weatherized Door Propped Alarm

The Detex EAX-300W Series is designed for applications where doors that open to the outdoors or wet environments may be used for egress or ingress, but may not be held or propped open. Door open times from 1 second to 4 minutes (15 second default) are field selectable. The smaller size makes installation quick and easy on doors or gates.

Shown with mortise cylinder (cylinder sold separately)









Benefits

- Low cost, solution to propped open doors
- Weatherized for use on gates or doors that are subjected to inclement weather
- Helps keep energy costs down by ensuring doors are closed
- Quick, easy installation saves time and money
- Alarm silences when door is closed, no waiting for key-holder to arrive

Features

- · Secure, tamper resistant housing
- Patented plastic template assures accurate installation by providing foolproof alignment with internal magnetic door contact
- Weatherized electronics certified to driving rain and salt fog test (see Listings & Approvals)
- Tapered cover allows for installation on narrow stile doors
- Intelligent circuit senses the external magnet location automatically and sets the correct door handing
- 100 dB piezo alarm
- 9VDC battery operated with Low Battery Alert
- · LED visual arming indicators

Mechanical Options

- KS Key Stop, factory installed (always armed when key removed)
- · SI Status Indicator On

Accessories

- MC65 Mortise Cylinder
- IC7 7 pin IC Cylinder Housing
- IK7 Cylinder InstaKey Housing

 Optional Cylinder Nut Wrench P/N: 103779



Electrical Options

Other EAX Door-Propped Alarms (non Weatherized) Include:

· EAX-300 - Battery Powered

Other EAX Exit Alarms (non Weatherized) Include:

- EAX-500 Battery Powered
- EAX-2500 AC Powered
- EAX-3500 Timed Bypass and Rechargeable Battery

Other Weatherized EAX Exit Alarms Include:

• EAX-500W - Battery Powered, Timed Bypass

Technical Information

- Door Types Wood, Hollow Metal, Fiberglass or Aluminum
- · Machine and self-drilling screws
- Inswinging door/gate applications use accessory PN 102644 (Inswing Door Kit)
- Optional Cylinder Nut Wrench P/N: 103779

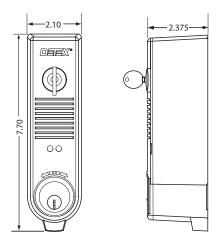
Finishes

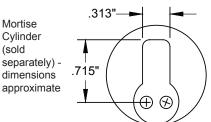
• GY - Grey

• BK - Black

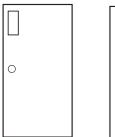
Dimensions

Front and Side View

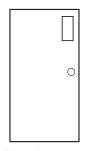




Riser Diagram







Right-side mounting

Listings and Approvals



UL Listed Miscellaneous Fire Door Accessory

MIL-STD 810F (G), Method 509.4 (Salt Fog Test)

MIL-STD 810F (G), Method 506.4 (Driving Rain), Procedure 1



ANSI/BHMA A156.29

Detex Limited Warranty

3 Year Limited Manufacturer's Warranty



EAX° EXIT ALARMS

EAX-411SK

Door Prop Alarm

The EAX-411SK AC powered door prop alarm provides a unique solution to the common security challenge associated with doors that are propped open. Helping to enhance access control systems and provide additional perimeter security, the EAX-411SK provides a custom fit for each opening with its 0 to 60 second adjustable "door open" time. When a door is left open longer than the set time, the alarm will sound. The EAX-411SK will automatically reset when the door is closed.

Specify the EAX-411SK kit which includes the ES-411, finished S1 back box, plug-in transformer and MS-1039S magnetic switch.



Benefits

- Alarm encourages door users to keep door closed
- Localized alarm notifies area personnel of security breach/ door prop condition
- Eliminating door propping helps save on energy costs
- Remote relay allows monitoring of door status from management office or guard station
- Reduces false alarms

Features

- · Stand alone device
- Integrates into any access control system
- Kit includes transformer and magnetic door contact
- 90dB alarm easily warns of door prop status
- Adjustable alarm delay time 0 to 60 seconds
- Alarm status relay for remote annunciation (zone monitoring)
- Automatic alarm reset/rearm upon closure of door
- Mounts in a 1 gang box (included in SK Kit)
- Flush mount, aesthetically pleasing



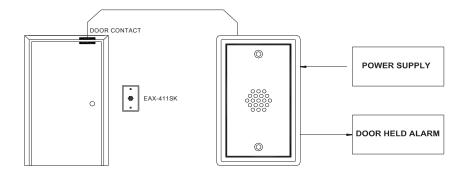
Technical Information

- 12 or 24 VAC/VDC @ 70 mA
- Input Normally Closed Door Contact
- Output Normally Closed Door Held Alarm (500mA @ 30VDC)

Finishes

Painted Beige

Riser Diagram



Dimensions



2-3/4" Wide x 4-5/8" High x 2" Deep

Detex Limited Warranty

3 Year Limited Manufacturer's Warranty



EAX° EXIT ALARMS

EAX-4200

Door Management Alarm

The EAX-4200 Series Door Management Alarm offers door prop/door held, intrusion/door forced, and exit alarm detection capabilities to provide complete monitoring of access control points in one easy to use master unit. The DMA may also be used as a stand-alone device. The unit is typically mounted near the monitored door.

Specify the EAX-4200SK kit which includes ES4200-K4, RC65 rim cylinder, S3 finished back box, TP-24 plug-in transformer and MS-1039S mag switch.



Benefits

- Audible warning reduces false door held alarms
- Reduces workload of security personnel
- · Aesthetically pleasing design
- Flexible interfacing with electric door locks
- Compatible with all access control systems
- Tamper resistant

- Encourages employees to maintain access control procedures
- Can be used as a stand-alone product
- · Easy installation

Features

- Kit packaging provides all required accessories in one box
- Field selectable alarm timing and alarm delay option
- Alarm status relay for remote annunciation
- Automatic alarm reset/rearm upon closure of door
- Mounts in a 3 gang box (included in kit)
- · Uses standard rim cylilnder
- Visual Status indicator

- · Incorporates form C output relays
- Flush mount
- Reset/bypass keyswitch and remote input
- Field selectable: high (103dB) or low (96dB) level sounder

Mechanical Options

- Key switch for alarm/shunt override
- Timer settings are field adjustable



Electrical Options

- Voltage sense input
- 4 separate Form C contacts -1Amp @ 30VDC

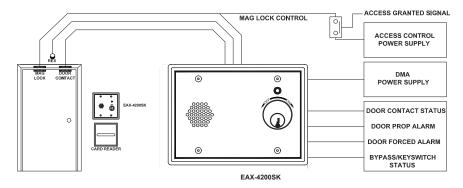
Technical Information

- 12 to 24VAC/VDC @ 250 mA
- 96 and 103dB field selectable

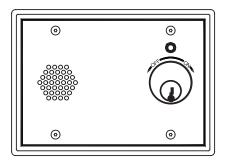
Finishes

· Painted aluminum

Riser Diagram



Dimensions



• 6.4" w x 4.5" h x 2.8" d

Detex Limited Warranty

3 Year Limited Manufacturer's Warranty



REMOTE ALARMS

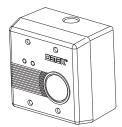
CS-940/950F; CS-940/950S; CS-2940/2950F; CS-2940/2950S

The CS-900/2900 Series Remote Alarms are designed to sound an alarm when a signal is sent from a door switch or another alarm. The piercing 100dB alarm will alert management of a security breach even in a noisy environment. When the cause of the alarm has been secured, the remote alarm is automatically silenced.





CS-900/2900F Series Flush Remote Alarm



CS-900/2900S Series Surface Mounted Remote Alarm

Benefits

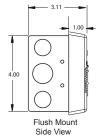
No cylinder required	No cover lock required Saves cost	Silencing the main alarm automatically resets the remote alarm.
Features		
Installed in a double switch/outlet box (flush units)	• LED's (green and red)	 Red LED lights up when alarm sounds
Technical Information		
9 VDC Battery (CS-900)	 Monitors an open loop 	 Up to 1000 feet from primary alarm with 18 gauge twisted pair wire
CS-2900 includes power supply		

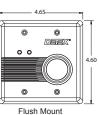


Front and Side View

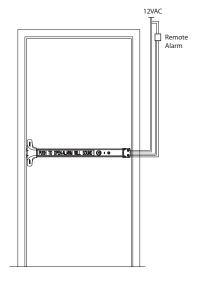








Front View





Detex Corporation
302 Detex Drive

New Braunfels, Texas 78130-3045 USA
PH. (830) 629-2900
(800) 729-3839
FAX (800) 653-3839
http://www.detex.com
USA Sales:
marketing@detex.com
International Sales:

export@detex.com

MAGNETIC SWITCH

MS-2049F, MS-2049S, MS-2049SC, MS-2049SI

These magnetic switches are designed primarily to serve as sensing devices to detect the opening of a door or window; to assure that a protected door is securely under surveillance; to serve as a trigger for a wall-mounted Detex Exit Alarm; to signal that a door has been inadvertently left open; and to be used as a direct switch to set off many kinds of audio and visual alarms.



MS-2049F Flush Magnetic Switch



MS-2049S Surface Mounted Magnetic Switch



MS-2049SC Surface Mounted Magnetic Switch with conduit connector for use with thin-wall conduit



MS-2049SI Surface Mounted Magnetic Switch for In-Swinging Doors

Benefits

- Provides assurance that protected doors are under surveillance
- Serves as a trigger for alarms or remote monitors
- UL listed for use on fire rated doors and assemblies

Features

- Tamper protection mounting screws inaccessible when door closed
- Components potted to protect against shock and moisture
- Easy installation with concealed wiring and color coded leads
- Surface mounted units are housed in a durable high impact ABS thermoplastic, a UL listed material used in the manufacture of telephones, auto bodies, etc.
- Wide range of alarm and signal applications
- Minimizes false signals due to loosely closed doors
- Switch rated for over one million operations under load

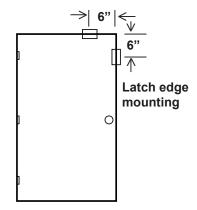
Technical Information

- Maximum contact ratings -24VDC @ .5A
- For use on steel, aluminum or wood doors and frames
- May be mounted on stiles as narrow as 1-3/8"
- Overhead (preferred) or latch-stile mounting available for all models
- Switch single pole, double throw (SPDT)
- The flush device (MS-2049F) should have the switch contact housed in the door frame and the magnet mortised in the edge of the door
- Wiring leads, 12" long, color coded, concealed



Riser Diagram

Overhead mounting (preferred)

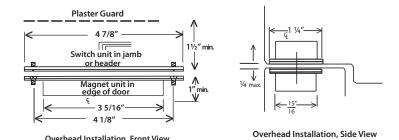


Listings and Approvals

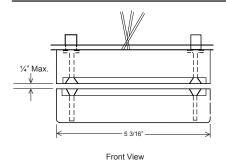


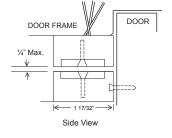
"UL Listed Miscellaneous Fire Door Accessories" "UL Listed Door Position Switch"

Dimensions (MS-2049F)



Overhead Installation, Front View Dimensions (MS-2049S)





Detex Limited Warranty

3 Year Limited Manufacturers Warranty



MAGNETIC SWITCH

MS-1039F, MS-1039S, MS-1059F, MS-1059S

These magnetic switches are designed primarily to serve as sensing devices to detect the opening of a door or window; to assure that a protected door is securely under surveillance; to serve as a trigger for a wall-mounted Detex Exit Alarm; to signal that a door has been inadvertently left open; and to be used as a direct switch to set off many kinds of audio and visual alarms.







MS-1039S (White) / MS-1059S (Brown) Surface Mounted Magnetic Switch (MS-1059S Shown)

Benefits

- Anti-Tamper Design
- Serves as a trigger for alarms or remote monitors
- Provides assurance that protected doors are under surveillance
- Simple Installation

• BMS - Balanced Magnetic Switch provides improved security

Features

- Polarity selection is non-critical
- Flush switches are solid, onepiece design with no need for extra donut adapters
- · Flush switches are self-locking
- Durable Magnet

- Color selection white/brown
- Wide range of alarm and signal applications

Technical Information

- Surface switches have Max.
 Contact rating 30VDC @ 250mA
- Flush switches have Max.
 Contact rating 28VDC, 0.5A, 10W
- For use on steel, aluminum or wood doors and frames
- Overhead (preferred) or latch-stile mounting available for all models
- Switch single pole, single throw (SPST)
- · Normally closed contact
- The MS-1039F (Flush mount) should have the switch contact housed in the door frame and the magnet mortised in the edge of the door

Finishes

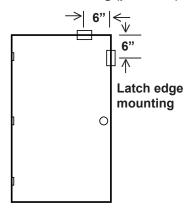
- MS-1039F/S White
- MS-1059F/S Brown




Riser Diagram

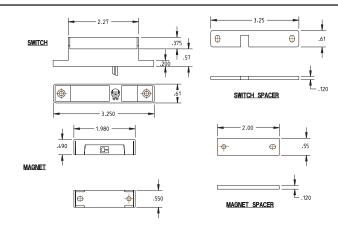
Dimensions (MS-1039F/MS-1059F)

Overhead mounting (preferred)





Dimensions (MS-1039S/MS1059S)



Detex Limited Warranty

3 Years Limited Manufacturers Warranty

