Series 800

Life Safety and Security Door Hardware

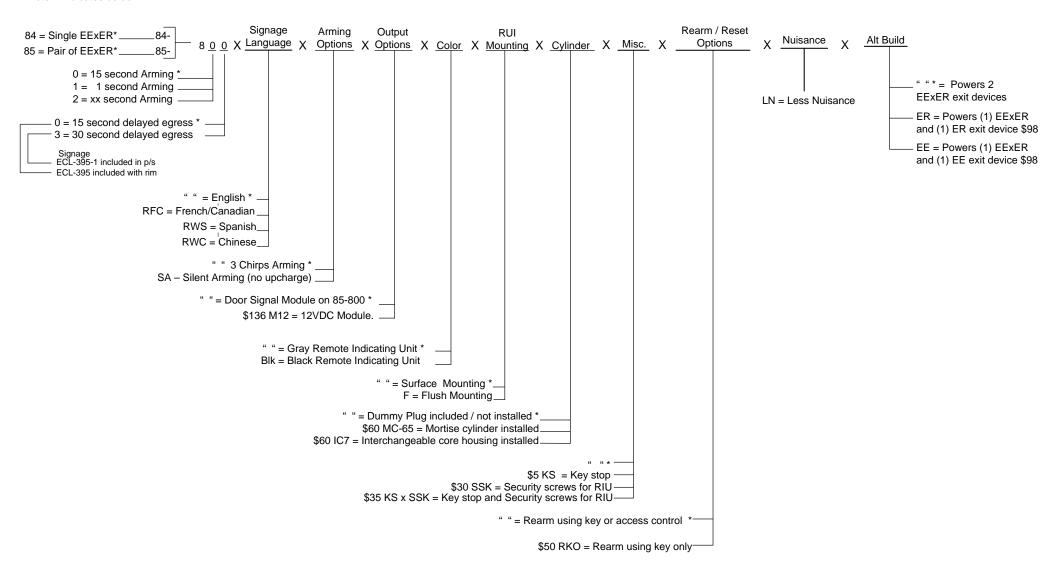


Power Supplies & Logic Controllers



Series 800 How To Order

Note: * indicates default



Series 800

10-800 / 11-800

Controller

The Detex 10-800 and 11-800 are universal logic and power supply controllers that allow for total control over all electrified hardware. The controller receives input from a switch, access control or any dry contact device and processes it into the desired output. One controller can manage applications for up to two doors, such as standard egress, delayed egress and interlocks. All connections for local or remote signaling are contained in one box. The 10-800 and 11-800 logic controllers provide at least 2A of DC power at the door. A battery backup/charging circuit is standard with each controller to deliver an uninterrupted source of power for up to 4 hours (battery sold separately).



10-800 Shown open

O manufacture Series 800 Controller

10-800 or 11-800 Shown closed



11-800 Shown open

NOTE: 10-800 and 11-800 available in Black 11-800 same as 10-800 but with added 24 point terminal strip and flip-down tray

Benefits

- Central terminal connections provide easy wiring
- Inline fuse protects against power surges
- Designed specifically to support electric locks, access control systems and delayed egress systems
- Multiple fire alarm relay input options assure compliance to various life safety codes
- On/Off switch allows for easy service and inspection

Features

- Power supply and controller all in one box
- Controls up to 2 separate doors for standard egress or 2-door interlock applications
- 1 controller required for each independent delayed egress application
- Output relays for locks, local alarm and remote alarms
- Relays may be configured to wet or dry connections

- Status LED's toggle on or off for easy troubleshooting
- Connections are labeled with either numbering scheme or label with text to identify circuits
- Single AC line voltage required to activate
- Dual voltage selection (12/24VDC)
- 9VDC, 100mA output terminal tap
- Fuse protection
- · Battery backup circuit standard

- Other Models include:
 - 30-800* Surface box Zinc plated, lid and Series 800 controller
 - 31-800* Flat mount plate and Series 800 controller
 - 40-800* Same as 11-800 without transformer
 - 41-800* Same as 10-800 without transformer
 - 50-800* Series 800 controller only, no box
 - * Requires low voltage source

Mechanical Options

· Cover lock key

- Battery box extension
- 24 point terminal strip and flip down tray included with the 11-800



Electrical Options

- · Access Control compatible
- Tamper Switch

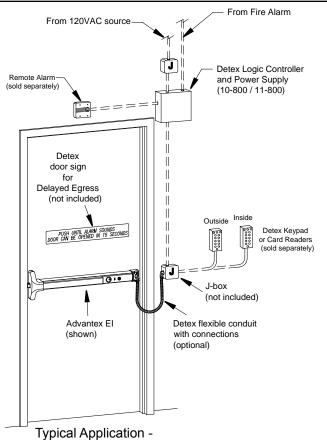
- Battery backup, 12VDC or 24VDC, 4AH
- Pre-wired terminal strip with labels for easy identification (11-800)
- M12 module provides 12VDC @ 400mA for access control components

Technical Information

- 110VAC input
- 12 or 24 VDC output, 2A
- · Lock Relay 2A

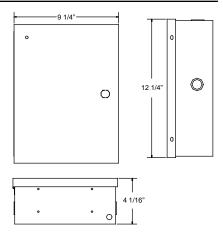
- Remote Relay 2A
- Controls 2 doors within 100 feet using 18ga stranded wires
- Bolt Position /Door Position Switches Relay 2A
- Local Alarm Relay 5A

Riser Diagram



Delayed Egress with Access Control

Dimensions (10-800/11-800)



Listings and Approvals



UL Listed Power Supply and Special Locking Arrangement (Delayed Egress)

Detex Limited Warranty

3 Year Limited Manufacturer's Warranty



Detex Corporation
302 Detex Drive

New Braunfels, Texas 78130-3045 USA
PH. (830) 629-2900
(800) 729-3839
FAX (800) 653-3839
http://www.detex.com
USA Sales:
marketing@detex.com
International Sales:
export@detex.com



80-800 / 90-800

Power Supply

The Detex 80-800 or 90-800 Power Supply is designed for applications requiring a continuous supply of a regulated, filtered output voltage. The Detex 80-800 Power Supply includes a battery charging circuit. Batteries provide backup for uninterrupted service.







90-800

Benefits

- Simplifies installations that do not require a conduit, Class 2 outputs standard and may be wired directly to 115VAC input
- Provides continuous regulated and filtered 12VDC or 24VDC (80-800); 24VDC (90-800)
- Designed specifically to support electric locks and access control systems
- Provides individual fused protection, field reset
- On/Off switch allows for easy service and inspection

Features

- Fire alarm input provides release of fail-safe locks in case of emergency (80-800/90-800)
- Field selectable outputs (80-800 only)
- Auto-resetting circuit protection (80-800/90-800)
- Battery charging circuit, PTC protection (80-800 only)
- LED system status indicator (80-800/90-800)
- Class 2 outputs (80-800/90-800)
- Heavy gauge enclosure, 18ga (80-800/90-800)
- Low battery disconnect when batteries are below 70% capacity (80-800 only)

Accessories

• Batteries (80-800 only)

Technical Information

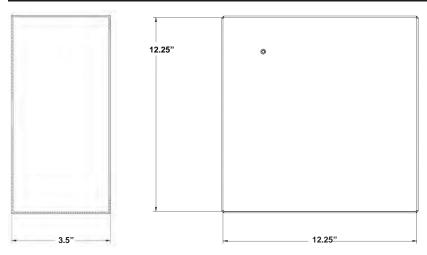
- Input: 115VAC, 50/60 Hz
- · Class 2 Rated

- 80-800 (1) Output: 12 or 24VDC, 1A
- 90-800 (2) Outputs: 24VDC, 1A
- Battery Charger: 13.5/27VDC, 500mA (80-800 only)

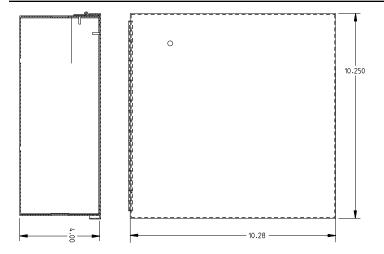


• Painted Black - 90-800

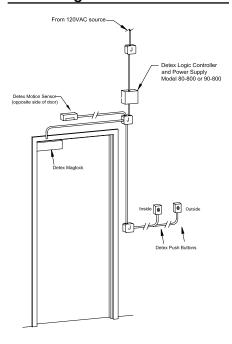
Dimensions (80-800)



Dimensions (90-800)



Riser Diagram



Listings and Approvals



Detex Limited Warranty

3 Year Limited Manufacturer's Warranty



Detex Corporation
302 Detex Drive

New Braunfels, Texas 78130-3045 USA
PH. (830) 629-2900
(800) 729-3839
FAX (800) 653-3839
http://www.detex.com
USA Sales:
marketing@detex.com
International Sales:
export@detex.com



81-800 / 82-800 / 83-800

Logic / Power Supply - Latch Retraction

Detex Series 800 logic and power supplies convert 120VAC into regulated and filtered 24VDC, providing a secure, consistent, power feed to various electrified door hardware accessories, primarily access control components, such as Detex latch retraction exit devices.



81-800 / 82-800



83-800

Benefits

- Filtered and regulated 24VDC power protects circuitry from stray power surges and spikes
- While others require 2 amp power supplies for single door applications, Detex allows you to specify and supply the economical 81-800 for single door latch retraction applications
- The Series 800 products have been engineered to provide superior operation through design integration with all Detex electric latch retraction options

Features

- 81-800 1 AMP continuous, controlling 1 Detex latch retraction (ER) device for 1 door
- 82-800 2 AMP continuous, controlling 2 Detex latch retraction (ER) devices for a pair of doors
- 83-800 2 AMP continuous, controlling 2 Detex latch retraction (ER) devices for 2 independent doors
- Battery charging circuit included standard (batteries sold separately)
 see accessories
- Design provides enough power to cycle Detex latch retraction motor, one time, even if power is lost while attempting to open the door and gain access
- 81-800, 82-800 and 83-800 have standard output used to signal automatic door operators

Mechanical Options

· L - cover lock (cam style) & 2 keys

Electrical Options

 M12 - 12 volt module provides 12VDC power

Accessories

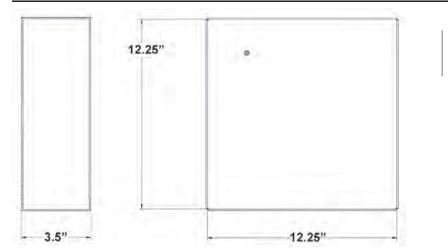
 70-24B - 24VDC 4 AMP hour battery pack



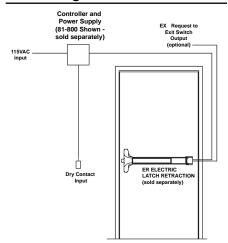
Technical Information

- 12.25" high x 12.25" wide x 3.5" deep
- Beige with hinged cover
- 18 gauge steel
- · Knockout holes provided for conduit connection
- Machine and Sheet Metal Screws (Std.)


Dimensions (81-800 and 82-800)

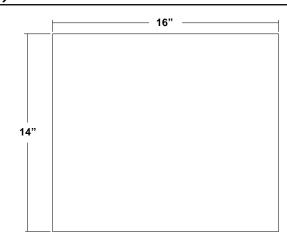


Riser Diagram



Dimensions (83-800)





Listings and Approvals



UL Listed



ANSI/BHMA certified A156.3



Meets NFPA 80 & 101 for Life Safety, CA Title 19

Detex Limited Warranty

3 Year Limited Manufacturer's Warranty



Detex Corporation 302 Detex Drive New Braunfels, Texas 78130-3045 USA PH. (830) 629-2900 (800) 729-3839 FAX (800) 653-3839 http://www.detex.com **USA Sales:** marketing@detex.com International Sales:

export@detex.com



84-800 / 85-800

Logic / Power Supply - Delayed Egress with Latch Retraction

Detex 84-800 and 85-800 are logic and power supply controllers that provide both the electronic logic interface between the delayed egress and latch retraction functions and a secure, consistent power feed to the exit devices. Included with the controller is the Remote Interface Unit (RIU) containing the alarm and keyswitch for the delayed egress.



84-800 (single doors)



85-800 (pairs of doors)



RIU specified & supplied with Logic Controller

Benefits

- Power supply and controller all in one box
- All connections centralized
- Single AC line voltage required to activate
- Allows you to specify and supply the economical 84-800 for single door or 85-800 for 2-door latch retraction, delayed egress applications
- The Series 84-800 and 85-800 products have been engineered to provide superior operation through design integration with electric latch retraction, delayed egress options

Features

- 84-800 1A continuous, controls 1 Detex electric latch retraction, delayed egress (EEXER) device for 1 door
- 85-800 2A continuous, controls 2 Detex electric latch retraction, delayed egress (EExER) devices for a pair of doors
- Fire alarm input for life safety compliance

- Filtered and regulated 24VDC power protects circuitry from stray power surges and spikes
- Fuse protected
- Connections are labeled to identify circuits
- Can be bypassed or rearmed with key or Access Control
- DSM Door Signal Module signals Automatic Operators

- Cable harnesses engineered to take guesswork out of making correct point to point connections
- Cable harness lengths allow 84/85-800 enclosures to be located up to 15' from device
- Status LEDs toggle on or off for easy troubleshooting
- Output relay for local and remote alarm

Mechanical Options

84-800/85-800

Cover lock key

RIU

- Flush or Surface Mounting
- KS Key Stop, factory installed

SSK - Security Screws

Electrical Options

- RIU Arming Options:
 3 chirps (Default)
 SA Silent Arming
 LN Less Nuisance Alarm
 RKO Rearm with Key Only
 1 second arming
- M12 12VDC @ 300mA module in addition to 24VDC power (eliminates DSM on 85-800)
- ER options powers 1 EExER and 1 ER only Exit device (85-800 only)

 30 second Delayed Egress requires written letter from AHJ



Accessories (RIU)

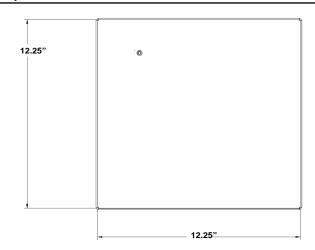
- MC65 Mortise Cylinder (installed)
- IC7 Interchangeable core housing (installed)

Technical Information


- 12.25" high x 12.25" wide x 3.5" deep (84-800)
- 14" high x 16" wide x 6.5" deep (85-800)
- 110VAC input
- 24VDC output, 1A (84-800) or 2A (85-800)
- Beige with hinged cover
- 18 gauge steel
- Knockout holes provided for conduit connection
- Machine and Sheet Metal Screws (Std.)

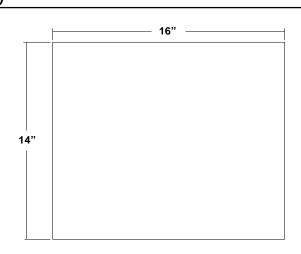
Dimensions (84-800)





Dimensions (85-800)





Detex Limited Warranty

3 Year Limited Manufacturer's

Warranty

Listings and Approvals



UL Listed

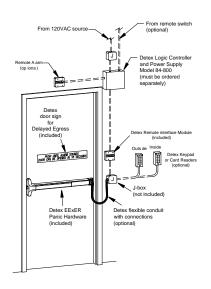


ANSI/BHMA certified A156.3



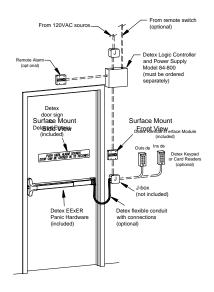
Meets NFPA 80 & 101 for Life Safety, CA Title 19

Riser Diagram



Dimensions (RIU)

Front and Side View





Detex Corporation 302 Detex Drive

New Braunfels, Texas 78130-3045 USA

PH. (830) 629-2900

(800) 729-3839

FAX (800) 653-3839

http://www.detex.com

USA Sales:

marketing@detex.com International Sales:

export@detex.com



Series 800 Accessories

Batteries



70-02B - Battery Box Extension; Black; Battery sold separately



70-12B - 12VDC 4AH - 1 battery provided



70-24B - 24VDC 4AH - 2 batteries provided

