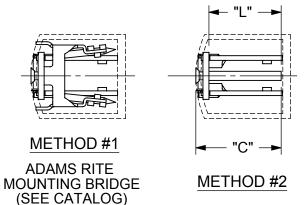


ALTERNATE MOUNTING METHODS



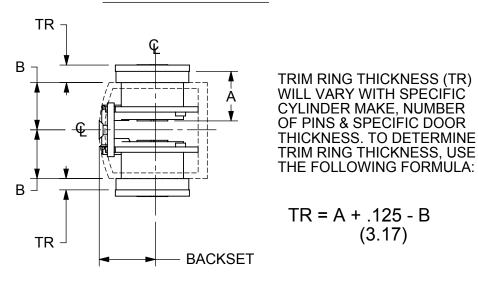
LOCK IS SECURED TO BACK WEB OF STILE BY MEANS OF TWO (2) #10 (M5) FLAT HEAD MACHINE SCREWS & TWO (2) TUBE SPACERS OF PROPER LENGTH TO POSITION LOCK. TO DETERMINE TUBE SPACER LENGTH (L) USE THE FOLLOWING FORMULÀ:

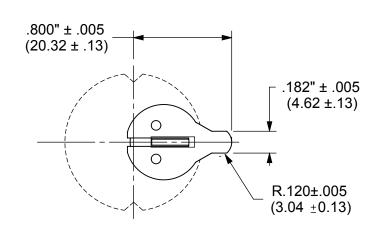
(6.35)

L = C - .25

SCREWS WILL BE FURNISHED APPROX. 1/4" LONGER THAN THE SPACER.

CYLINDER TRIM RING





THE MS SERIES LOCKS ARE OPERABLE BY ANY STANDARD 1 5/32" DIAMETER (29.37) MORTISE CYLINDER WITH SPECIAL MS CAM DIMENSIONED AS ABOVE. CYLINDERS WITH MS CAMS CAN BE READILY OBTAINED FROM MOST CYLINDER MANUFACTURERS.



ASSA ABLOY

www.adamsrite.com Phone: 800-626-7590 800-872-3267 Fax: 866-582-4641 800-232-7329

MS1950, MS1850A, & MS1850S

80-0180-5 Rev. G ECN: 11955A

PRODUCT MUST BE INSTALLED ACCORDING TO ALL APPLICABLE BUILDING AND LIFE SAFETY CODES INSTALLATION INSTRUCTIONS

Appvd: MP Date: 06-19-12 Page 1 of 1